

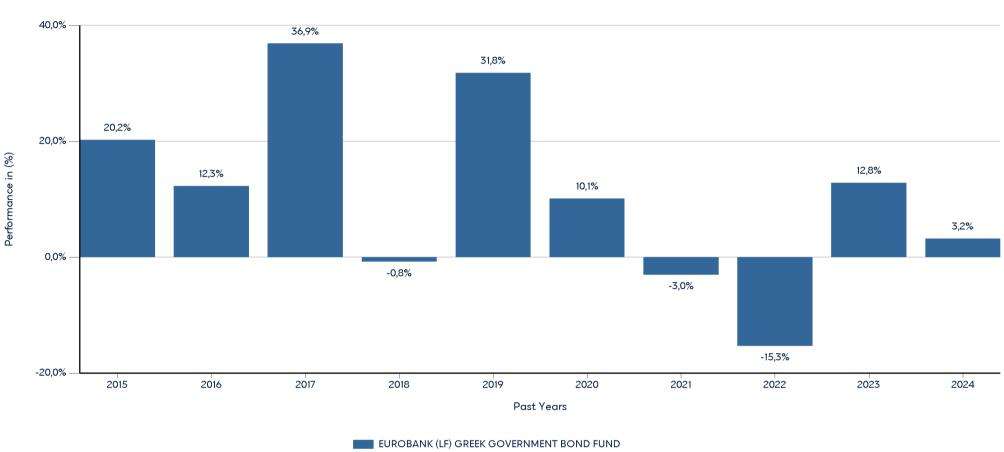
EUROBANK (LF) GREEK GOVERNMENT BOND FUND

ISIN: LU0420076928

Past performance is not a reliable indicator of future performance. Markets could develop very differently in the future.

This chart shows the fund's performance as the percentage loss or gain per year over the last 10 years. It can help you to assess how the fund has been managed in the past.





- Performance is shown after deduction of ongoing charges. Any entry and exit charges are excluded from the calculation.
- The chart shows the Investment Product's annual performance in EUR for each calendar year over the period 2015-2024. This Investment Product was launched in 23/3/2009.
- Further information about this fund are available on the web site www.eurobankam.gr.



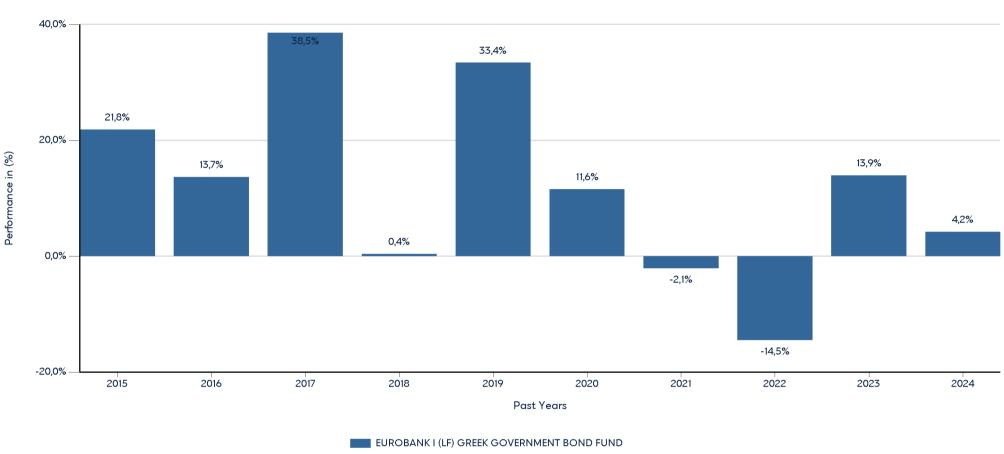
EUROBANK I (LF) GREEK GOVERNMENT BOND FUND

ISIN: LU0420077579

Past performance is not a reliable indicator of future performance. Markets could develop very differently in the future.

This chart shows the fund's performance as the percentage loss or gain per year over the last 10 years. It can help you to assess how the fund has been managed in the past.





- Performance is shown after deduction of ongoing charges. Any entry and exit charges are excluded from the calculation.
- The chart shows the Investment Product's annual performance in EUR for each calendar year over the period 2015-2024. This Investment Product was launched in 23/3/2009.
- Further information about this fund are available on the web site www.eurobankam.gr.



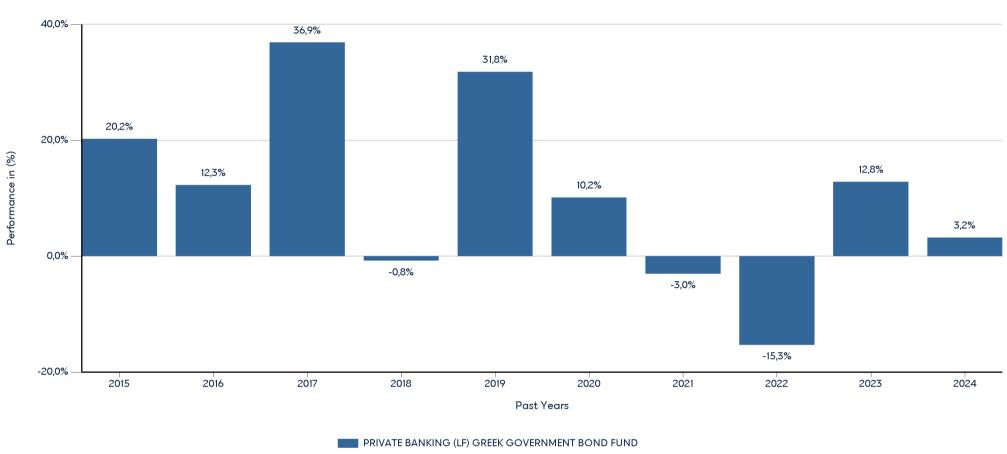
PRIVATE BANKING (LF) GREEK GOVERNMENT BOND FUND

ISIN: LU1102786834

Past performance is not a reliable indicator of future performance. Markets could develop very differently in the future.

This chart shows the fund's performance as the percentage loss or gain per year over the last 10 years. It can help you to assess how the fund has been managed in the past.





- Performance is shown after deduction of ongoing charges. Any entry and exit charges are excluded from the calculation.
- The chart shows the Investment Product's annual performance in EUR for each calendar year over the period 2015-2024. This Investment Product was launched in 14/10/2014.
- Further information about this fund are available on the web site www.eurobankam.gr.



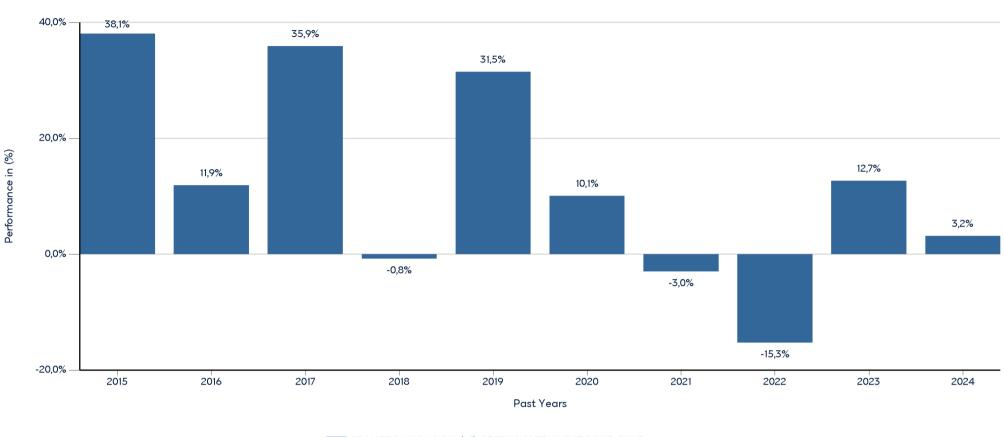
PRIVATE BANKING DIS (LF) GREEK GOVERNMENT BOND FUND

ISIN: LU1195533267

Past performance is not a reliable indicator of future performance. Markets could develop very differently in the future.

This chart shows the fund's performance as the percentage loss or gain per year over the last 10 years. It can help you to assess how the fund has been managed in the past.





PRIVATE BANKING DIS (LF) GREEK GOVERNMENT BOND FUND

- Performance is shown after deduction of ongoing charges. Any entry and exit charges are excluded from the calculation.
- The chart shows the Investment Product's annual performance in EUR for each calendar year over the period 2015-2024. This Investment Product was launched in 22/4/2015.
- Further information about this fund are available on the web site www.eurobankam.gr.



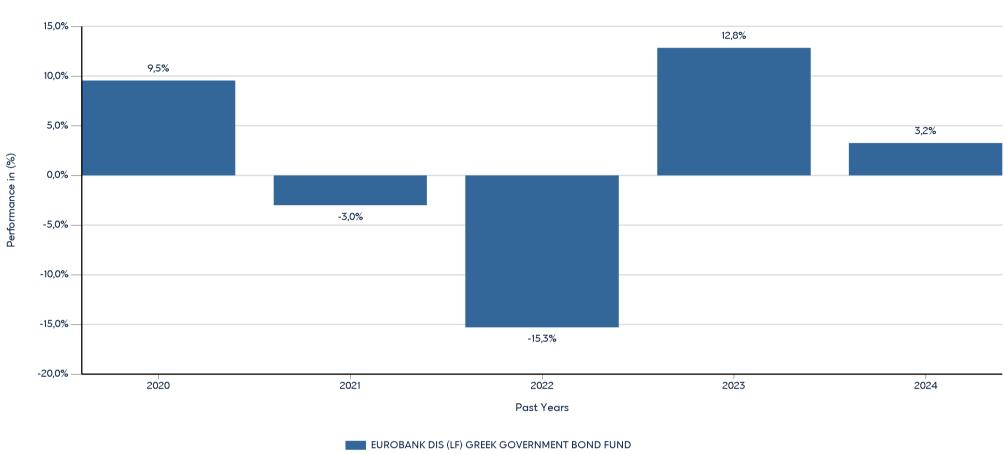
EUROBANK DIS (LF) GREEK GOVERNMENT BOND FUND

ISIN: LU1195533184

Past performance is not a reliable indicator of future performance. Markets could develop very differently in the future.

This chart shows the fund's performance as the percentage loss or gain per year over the last 5 years. It can help you to assess how the fund has been managed in the past.





- Performance is shown after deduction of ongoing charges. Any entry and exit charges are excluded from the calculation.
- The chart shows the Investment Product's annual performance in EUR for each calendar year over the period 2020-2024. This Investment Product was launched in 10/1/2020.
- Further information about this fund are available on the web site www.eurobankam.gr.