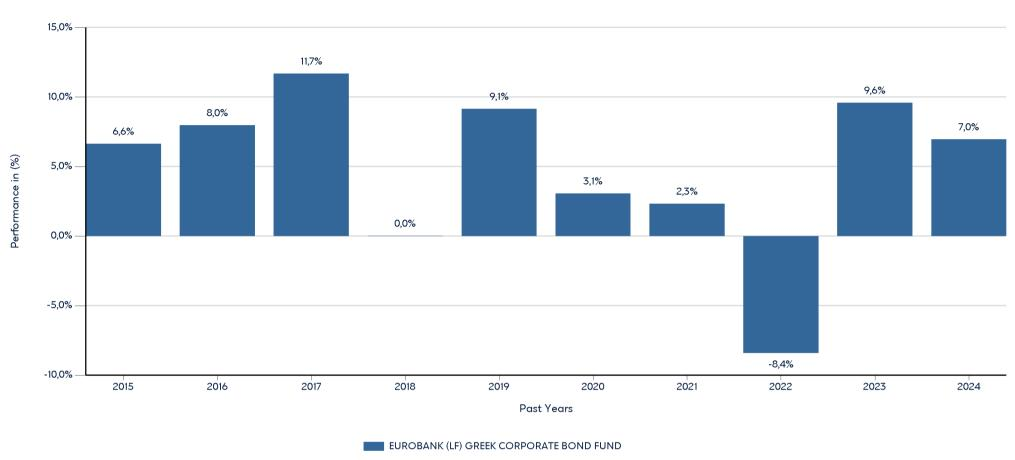


# EUROBANK (LF) GREEK CORPORATE BOND FUND

ISIN: LU0939092168

Past performance is not a reliable indicator of future performance. Markets could develop very differently in the future.

This chart shows the fund's performance as the percentage loss or gain per year over the last 10 years. It can help you to assess how the fund has been managed in the past.



- Performance is shown after deduction of ongoing charges. Any entry and exit charges are excluded from the calculation.
- The chart shows the Investment Product's annual performance in EUR for each calendar year over the period 2015-2024. This Investment Product was launched in 3/6/2013.
- Further information about this fund are available on the web site www.eurobankam.gr.

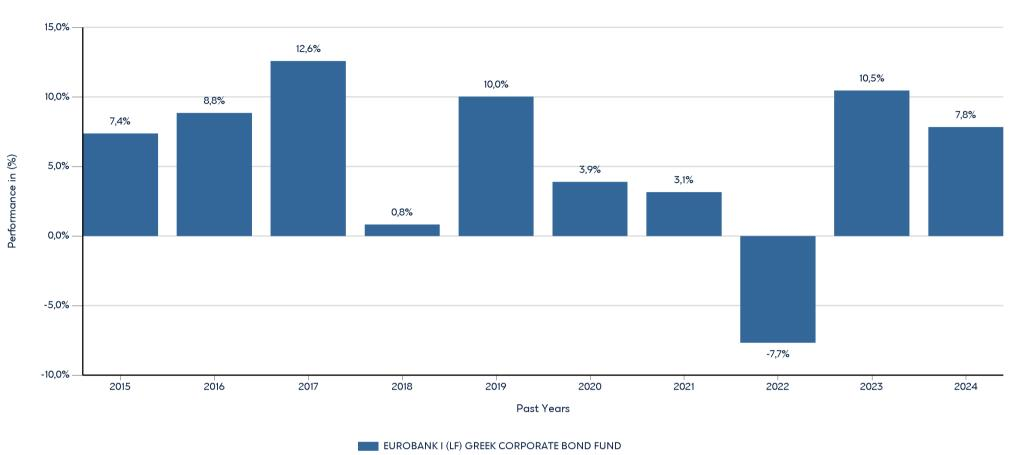


# EUROBANK I (LF) GREEK CORPORATE BOND FUND

ISIN: LU0939092325

Past performance is not a reliable indicator of future performance. Markets could develop very differently in the future.

This chart shows the fund's performance as the percentage loss or gain per year over the last 10 years. It can help you to assess how the fund has been managed in the past.



- Performance is shown after deduction of ongoing charges. Any entry and exit charges are excluded from the calculation.
- The chart shows the Investment Product's annual performance in EUR for each calendar year over the period 2015-2024. This Investment Product was launched in 26/6/2013.
- Further information about this fund are available on the web site www.eurobankam.gr.

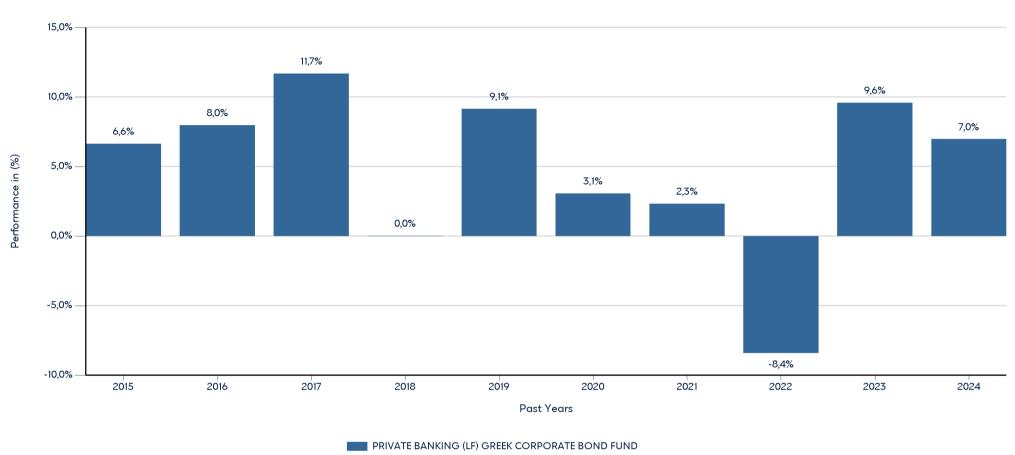


## PRIVATE BANKING (LF) GREEK CORPORATE BOND FUND

ISIN: LU1102787139

Past performance is not a reliable indicator of future performance. Markets could develop very differently in the future.

This chart shows the fund's performance as the percentage loss or gain per year over the last 10 years. It can help you to assess how the fund has been managed in the past.



- Performance is shown after deduction of ongoing charges. Any entry and exit charges are excluded from the calculation.
- The chart shows the Investment Product's annual performance in EUR for each calendar year over the period 2015-2024. This Investment Product was launched in 10/10/2014.
- Further information about this fund are available on the web site www.eurobankam.gr.

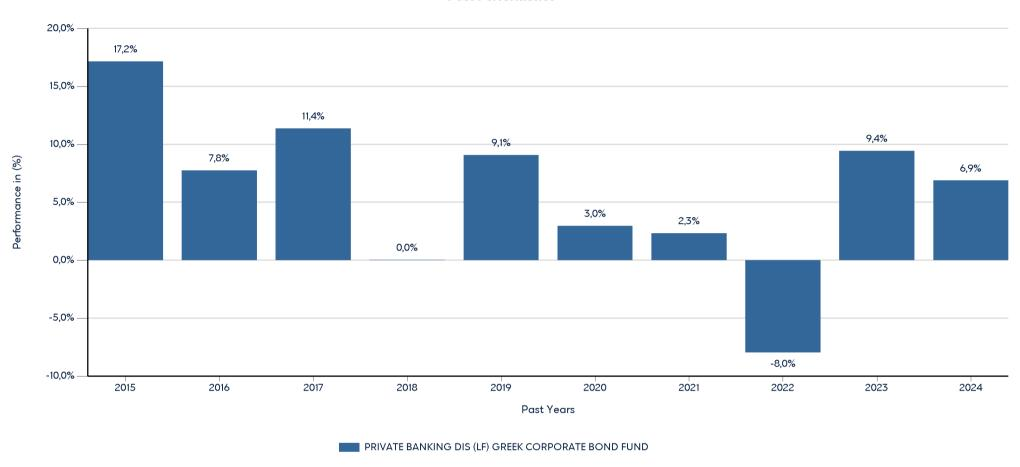


## PRIVATE BANKING DIS (LF) GREEK CORPORATE BOND FUND

ISIN: LU1195533697

Past performance is not a reliable indicator of future performance. Markets could develop very differently in the future.

This chart shows the fund's performance as the percentage loss or gain per year over the last 10 years. It can help you to assess how the fund has been managed in the past.



- Performance is shown after deduction of ongoing charges. Any entry and exit charges are excluded from the calculation.
- The chart shows the Investment Product's annual performance in EUR for each calendar year over the period 2015-2024. This Investment Product was launched in 24/4/2015.
- Further information about this fund are available on the web site www.eurobankam.gr.



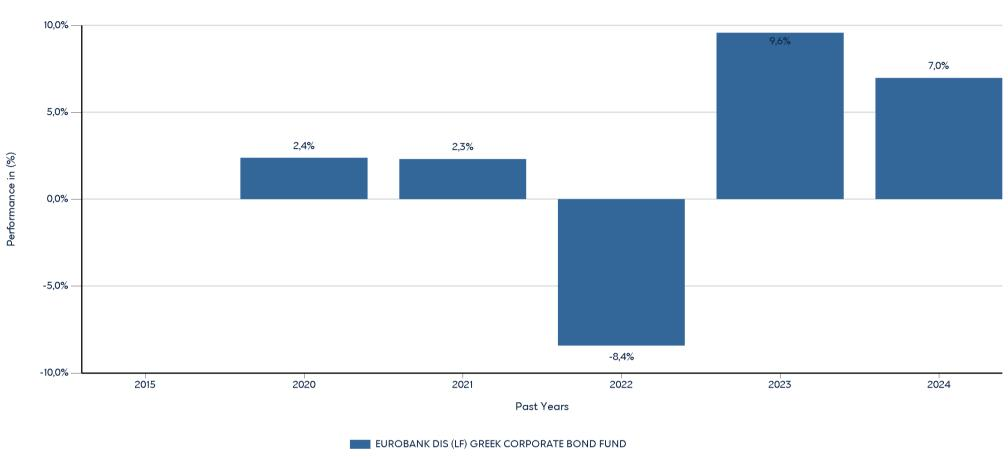
# EUROBANK DIS (LF) GREEK CORPORATE BOND FUND

ISIN: LU1195533424

Past performance is not a reliable indicator of future performance. Markets could develop very differently in the future.

This chart shows the fund's performance as the percentage loss or gain per year over the last 10 years. It can help you to assess how the fund has been managed in the past.





- Performance is shown after deduction of ongoing charges. Any entry and exit charges are excluded from the calculation.
- The chart shows the Investment Product's annual performance in EUR for each calendar year over the period 2015-2024. This Investment Product was launched in 27/4/2015.
- Further information about this fund are available on the web site www.eurobankam.gr.